

61 GLENWOOD WASAGA BEACH

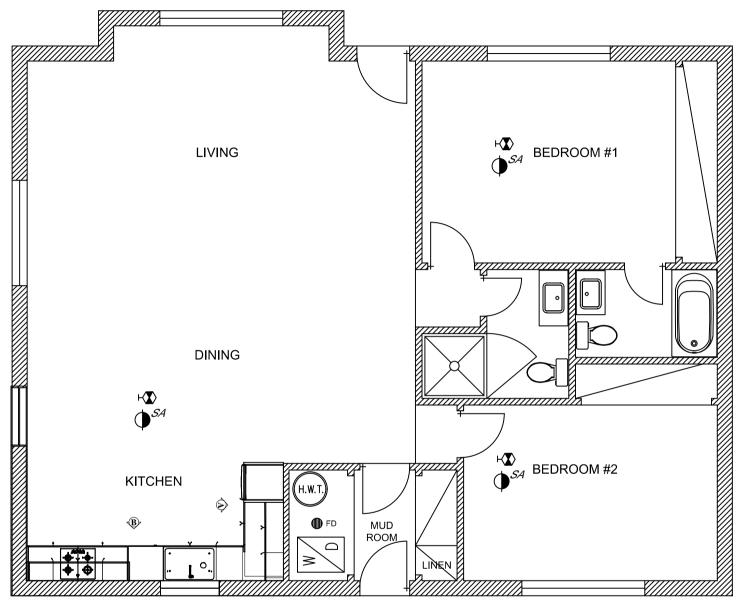
NELLY@GrandDesignBuild.com











WALL DESIGN: PEGASUS/ DLX1010-1

FLOOR: VALKYRIE LUXURY VINYL

KITCHEN:
MODERN DESIGN AND
ALL FLAT WHITE

CHANDELIER LIGHTING DESIGN

POT LIGHT DESIGN FOR BATHROOMS



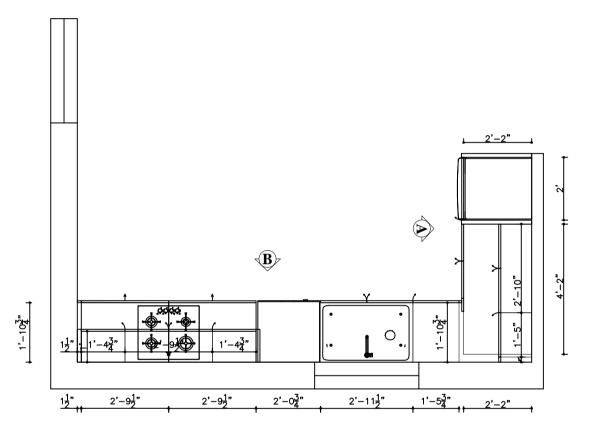
PROJECT TITLE: 63 GLENWOOD DR

TITLE:

MAIN FLOOR PLAN

All dimensions are subject to verification and adjustment on jobsite to fit job condition.

PRODUCED BY: N.M



COUNTERTOPS: HO5 QUARTZ

KITCHEN CABINET:

UPPER CABINET: WHITE FLAT MATT LOWER CABINET: WHITE FLAT MATT

HARDWARES

LED.UNDER CABINET

VFNT-A-HOOD

FLOOR: SMART DROP ELITE7

VALKYRIO

#### **PLAN**



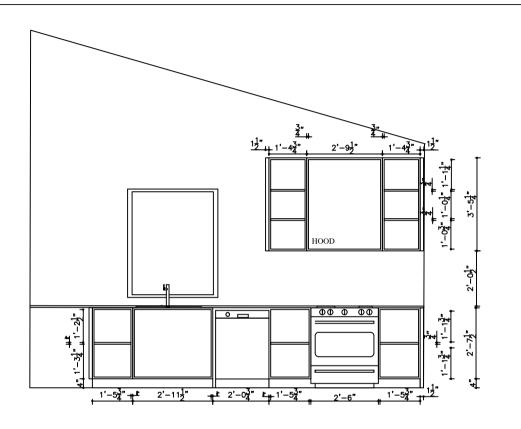
PROJECT TITLE: 63 GLENWOOD DR

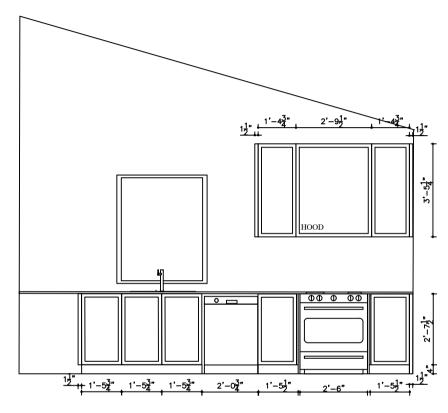
TITLE:

MAIN FLOOR KITCHEN

All dimensions are subject to verification and adjustment on jobsite to fit job condition.

PRODUCED BY: N.M





VIEW B



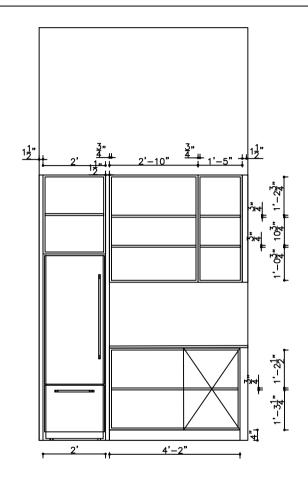
PROJECT TITLE: 63 GLENWOOD DR

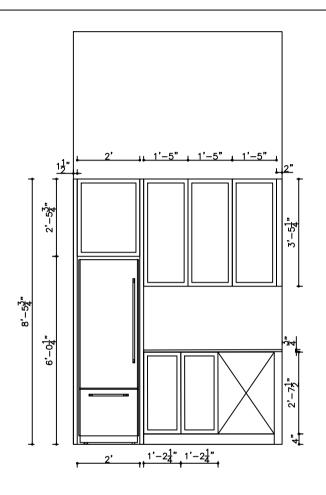
TITLE: MAIN FLOOR KITCHEN

All dimensions are subject to verification and adjustment on jobsite to fit job condition.

PRODUCED BY:

N.M





VIEW A



PROJECT TITLE: 63 GLENWOOD DR

TITLE: MAIN FLOOR KITCHEN

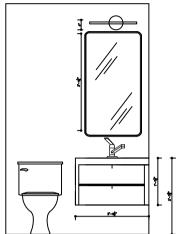
All dimensions are subject to verification and adjustment on jobsite to fit job condition.

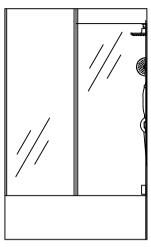
PRODUCED BY: N.M


### **VANITY LIGHTING**



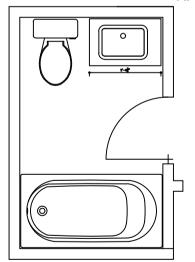
## SLIDING BATHTUB GLASS SHOWER DOOR

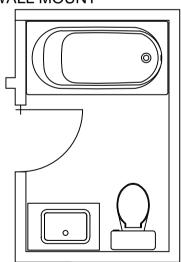


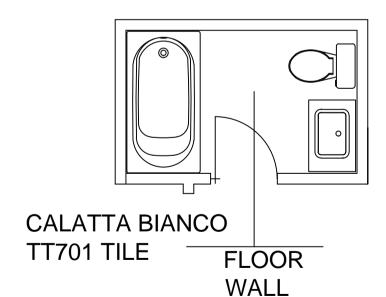




KUBE BATH 30"DE LUSSO NATURE WOOD WALL MOUNT









PROJECT TITLE: 63 GLENWOOD DR

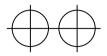
TITLE:

MASTER ENSUITE

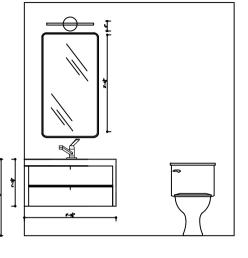
All dimensions are subject to verification and adjustment on jobsite to fit job condition.

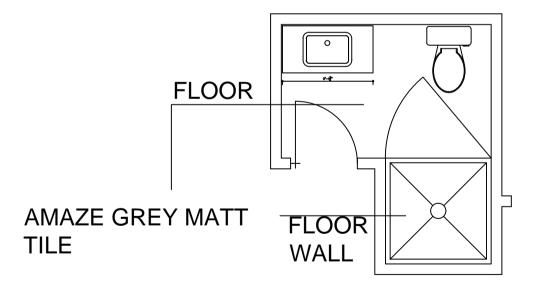
PRODUCED BY: N.M

#### **VANITY LIGHTING**

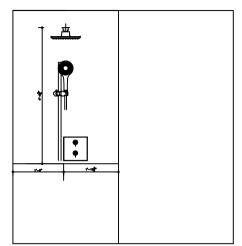


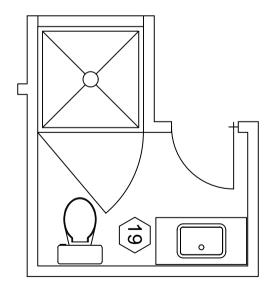
KUBE BATH 36"ROSE WOOD WALL MOUNT





# SLIDING BATHTUB GLASS SHOWER DOOR







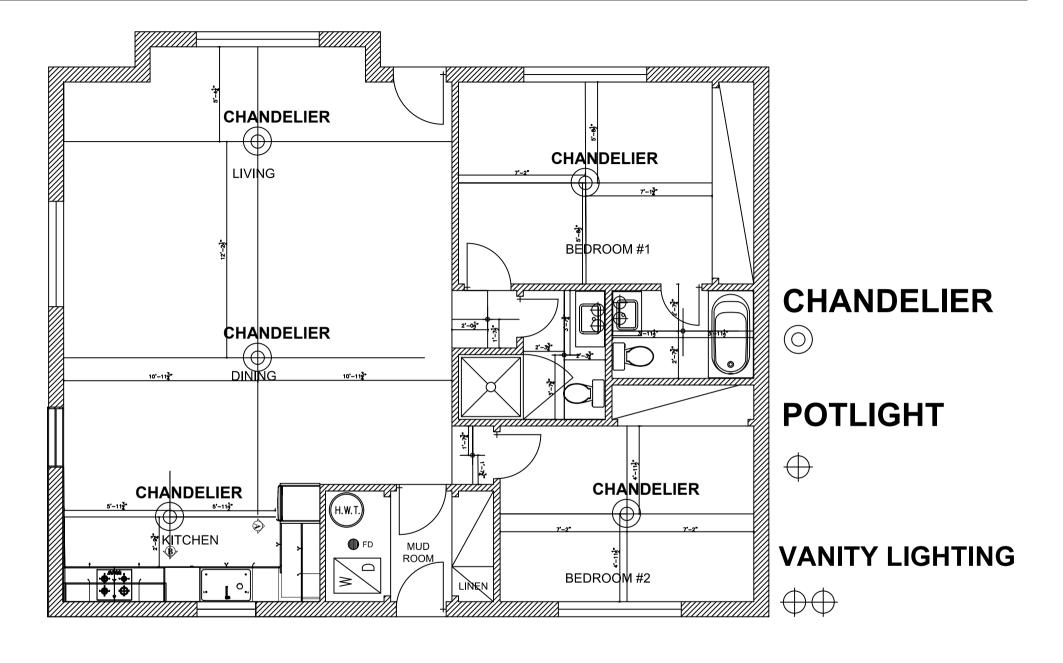
PROJECT TITLE: 63 GLENWOOD DR

TITLE:

BATHROOM#1

All dimensions are subject to verification and adjustment on jobsite to fit job condition.

PRODUCED BY: N.M





PROJECT TITLE: 63 GLENWOOD DR

TITLE: LIGHTING DESIGN All dimensions are subject to verification and adjustment on jobsite to fit job condition.

PRODUCED BY: N.M